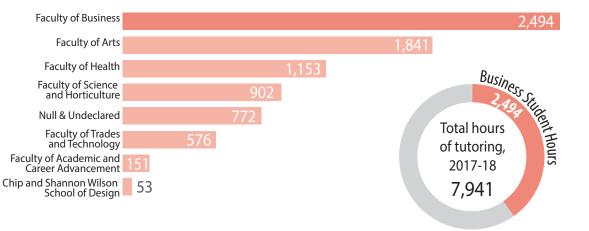


Business Students

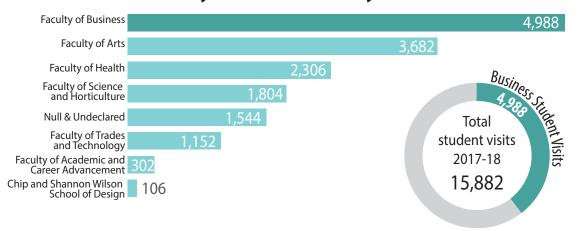
TLC The Learning Centre

2017/2018 Fiscal Year

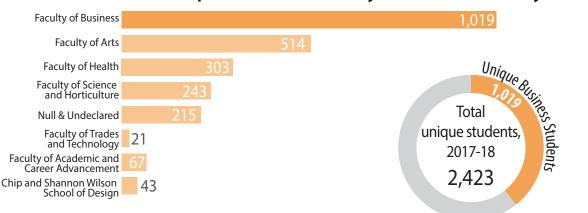
Tutoring Hours by Student Area of Study



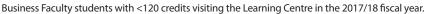
Student Visits by Area of Study

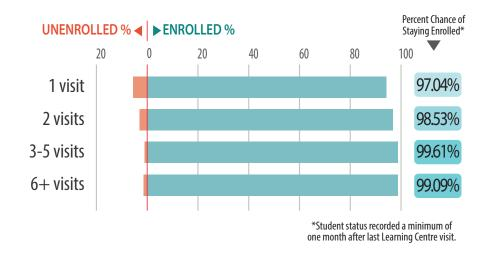


Number of Unique Students by Area of Study



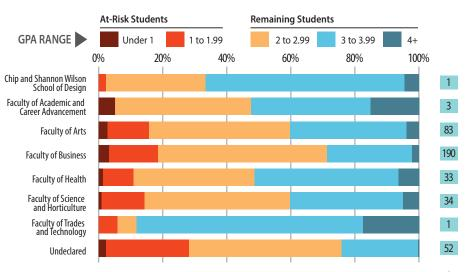
Retention Rate for Business Students





Visiting Student GPA by Faculty

Grade Point Average of visiting students, grouped by faculty, 2017/18 fiscal year.



Number of "at-risk" students visiting the Centre in each faculty

Top Tutoring Subjects for Business Students

Hours of Tutoring, Unique Students, and Number of Visits by Business Faculty Students, by 15 most popular tutoring subjects, 2017-18 fiscal year.

