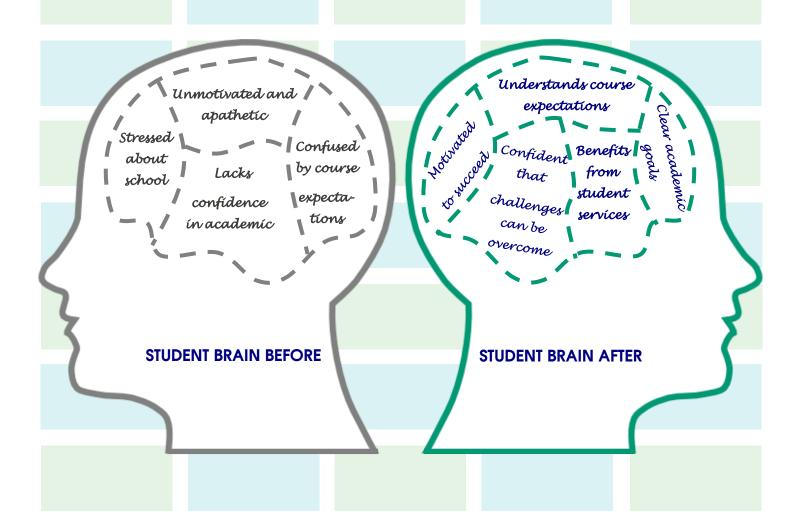
LEARNING CENTRES ANNUAL REPORT

2014-2015

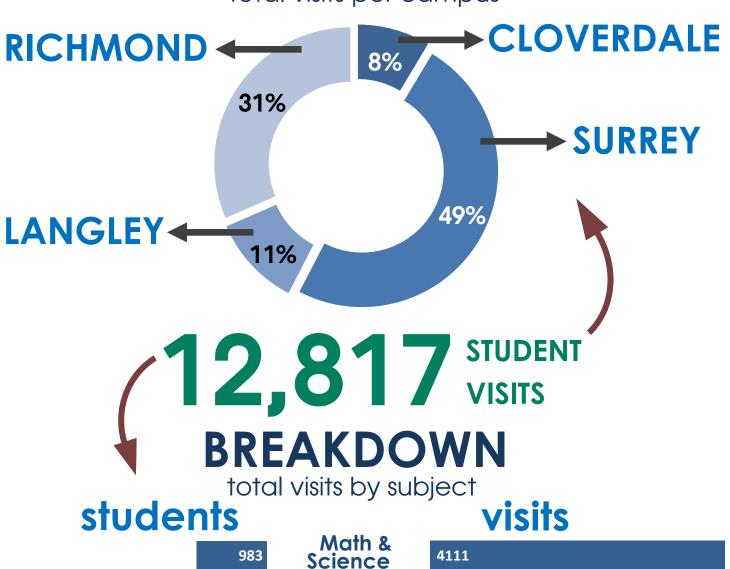


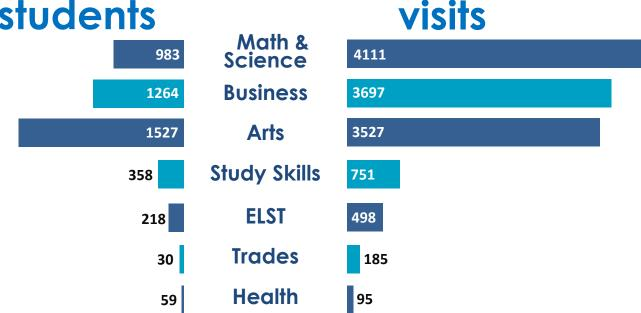




BREAKDOWN

total visits per campus





(not including newly registered students)



223

1.173

1,559

1,885

2,086

1,934

1,289

729

424

269

16

7 AM-8 AM

8 AM-9 AM

9 AM-10 AM

10 AM-11 AM

11 AM-12 PM

12 PM-1 PM ⁻

1 PM-2 PM

2 PM-3 PM

3 PM-4 PM

4 PM-5 PM

5 PM-6 PM

6 PM-7 PM

7 PM-8 PM

12,817 STUDENT VISITS

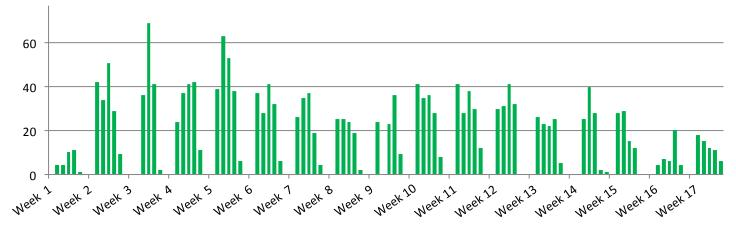
DAY-BY-DAY BREAKDOWN

mondays	thursdays	
2,831	2,508	
tuesdays	fridays	
2,632	2,579	
wednesdays	saturdays	
1,144	sundays 1	

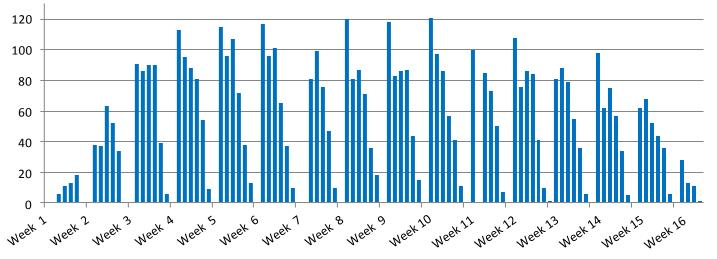
"I really needed and appreciated this opportunity. I'm glad I took advantage of the Learning Centre's services in my first year, rather than my fourth."

(all quotations from KPU student feedback forms unless otherwise noted)

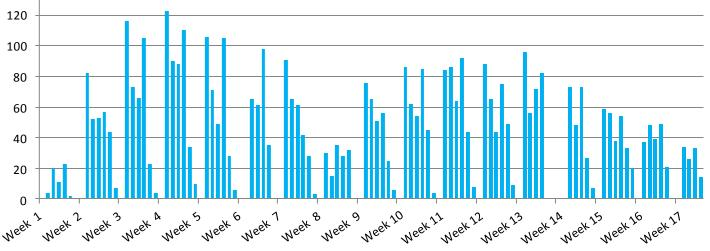
SUMMER 2014 SEMESTER



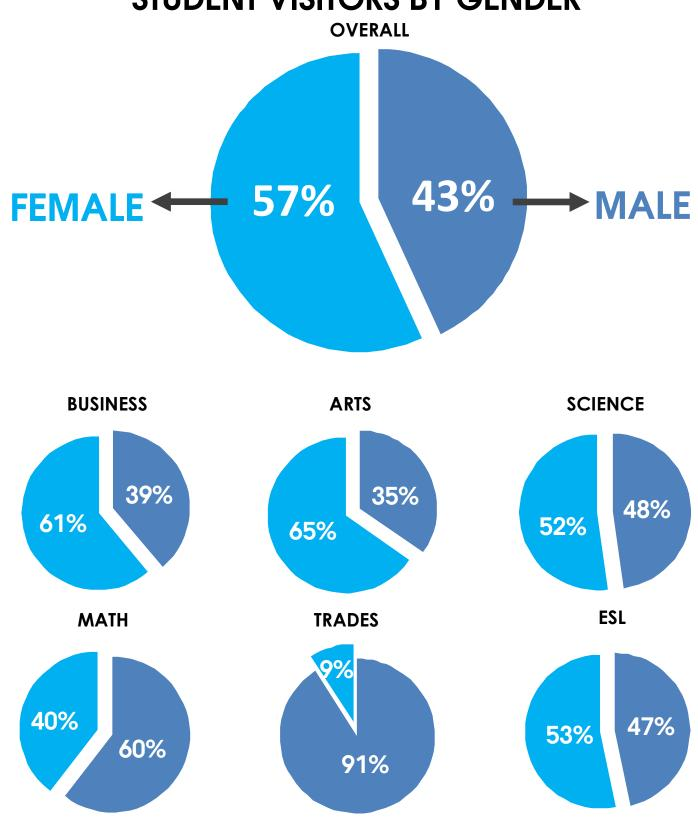
FALL 2014 SEMESTER



SPRING 2015 SEMESTER

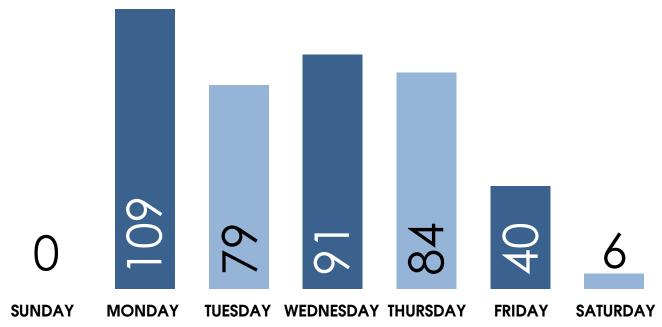







When do AT-RISK students visit? At-Risk = Students with a GPA of less than 2.0





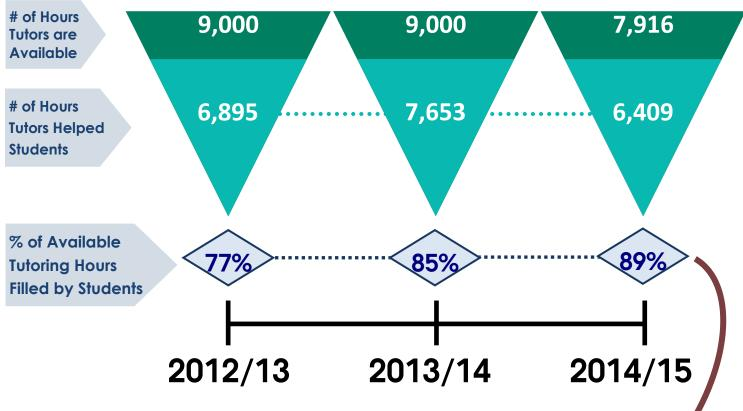
VISITS BY HOUR



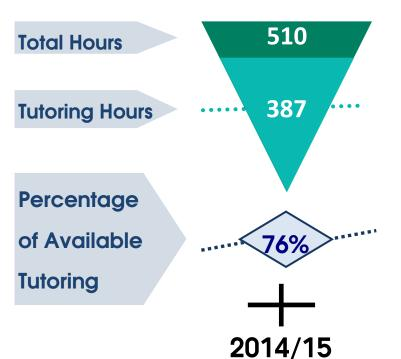
tutoring efficiency

FACE-TO-FACE TUTORING VISITS





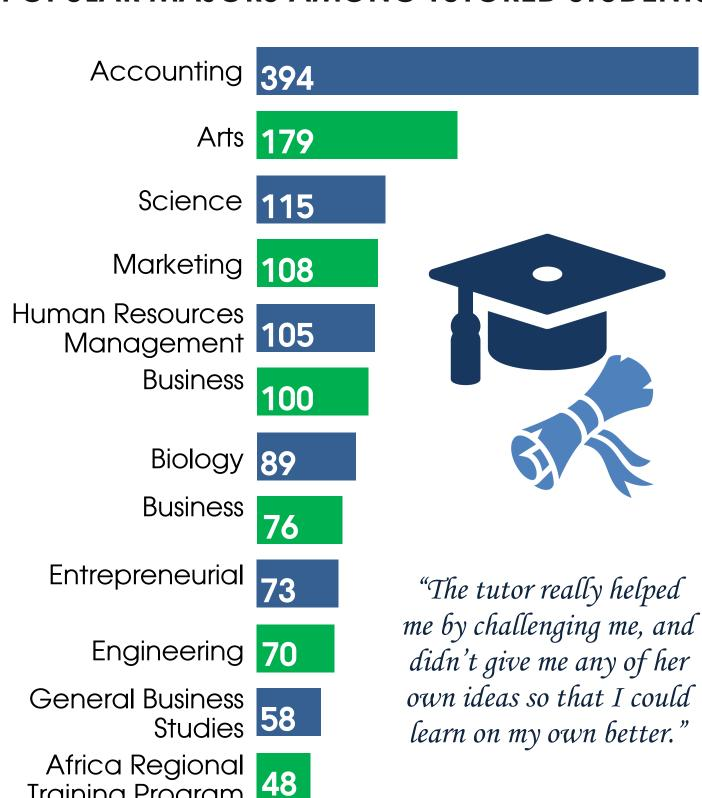
ONLINE TUTORING VISITS



OUR TUTORS
ARE MORE
EFFICIENT
THAN EVER
BEFORE!

"I would recommend having more online tutoring. Many students feel lost and dejected because of little to no professor interaction."

POPULAR MAJORS AMONG TUTORED STUDENTS



Training Program

business tutoring

1,264 STUDENTS

3,697 **VISITS**



个9.8%

Business Students
This Year!

"Great tutor, very understanding. The most important thing is I understand the concept when getting tutored."

29% of all visits are for Business!

BUSINESS

ALL VISITS

TUTORS COVER OVER 16 BUSINESS SUBJECTS!

- ACCOUNTING
 BUSINESS AND QUANTITATIVE
- **METHODS BUSINESS BUSINESS MATH**
- BUSINESS STATS
 COMPUTER BASED
- **SYSTEMS COMPUTER INFORMATION SYSTEMS**
- COMMUNICATIONS
 COMPUTER SCIENCE
- ECONOMICS ENTREPRENEURIAL LEADERSHIP
- HUMAN RESOURCES LEGAL ADMINISTRATIVE

STUDIES • MARKETING

ACCOUNTING

is the most popular subject!

STUDENTS HAD

924 HOURS

OF ACCOUNTING TUTORING

ACCOUNTING REPRESENTED

14.8%

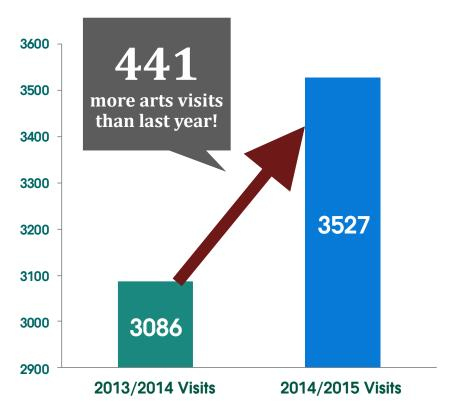
OF ALL VISITS

"Really helpful. Really friendly. Learned a lot to help me in the future as a student."

arts tutoring

1,527 STUDENTS

3,527 **VISITS**





"The tutor gives me helpful suggestions, and I can apply them to my essay. His teaching and explanations were clear and easy to understand."

585 HOURS
OF CROSS-DISCIPLINE
TUTORING IN OVER
1,177 VISITS

WRITING TUTORS

provided the most arts tutoring

742 HOURS OF ENGLISH TUTORING IN OVER 1,419 VISITS

A WRITING TUTOR CAN HELP WITH:

- •ESSAYS •REVISION •CITATION
- •GRAMMAR •COMPOSITION
- •THESIS STATEMENTS •RESEARCH SKILLS
- **•WRITING & READING IN ALL DISCIPLINES**

math & science tutoring

983 STUDENTS


4,111 VISITS

Math & Science account for one-third of all tutoring sessions!

MATH & SCIENCE

ALL VISITS

"Good focus, clear detail. Got to the point. Addressed all problems."



MATH & SCIENCE

are the most **POPULAR** tutors

MATH

3,185

76% OF STUDENTS **RETURN** TO OUR MATH & SCIENCE TUTORS!

BREAKDOWN
total visits per subject

542

BIOLOG'

95

PHYSICS

289

"The tutor gave me encouragement, regardless of me giving a right or wrong answer."

trades tutoring

128 STUDENTS
304 VISITS



HAVE THE

HIGHEST GPA AVERAGE

OF **ALL** TUTORED STUDENTS!



health sciences tutoring

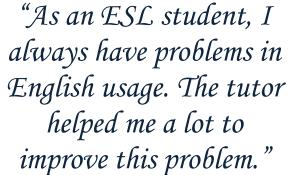
59 STUDENTS95 VISITS

"The tutor was great and helped me understand the APA citation style."



est tutoring 218 students

498 VISITS

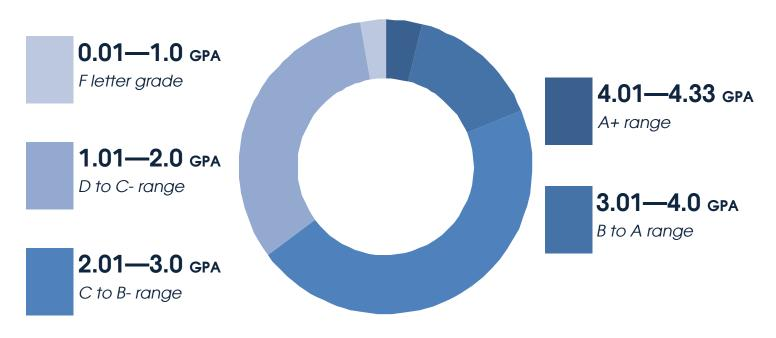




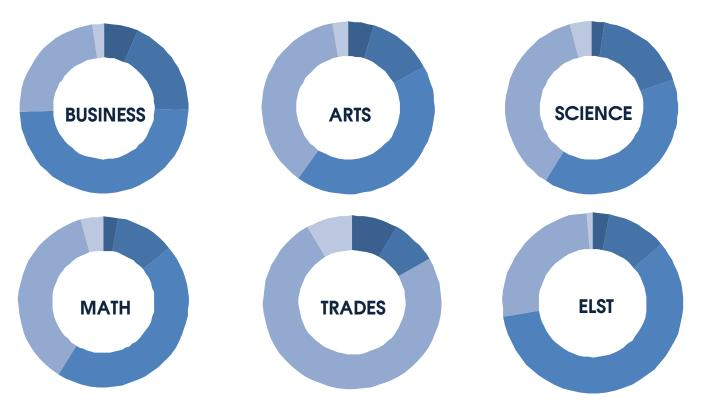
- academic reading and writing
 - listening and speaking
 - thesis statements
 - content organization
 - writing style and tone
- correct grammar and usage

student achievement

GPA OF STUDENTS BEFORE COMING TO THE LERARNING CENTRE



STUDENT GPA BREAKDOWN BY TUTORING SUBJECT



student achievement

IN WHAT SUBJECTS DO STUDENTS GET TUTORED? HOW DO THESE STUDENTS PERFORM ACADEMICALLY?

HIGHEST AVERAGE GPA BY TUTORED SUBJECT		LOWEST AVERAGE GPA BY TU- TORED SUBJECT	
3.92 = A-	Electrical	Computer Science	C- = 1.84
3.83 = A-	Millwright	Philosophy	C = 2.04
3.66 = B+	German	Business Math	C = 2.15
3.64 = B+	Carpentry	Economics	C+ = 2.33
3.44 = B+	Political Science	History	C+ = 2.36
3.22 = B	Punjabi	Geography	C+ = 2.39
3.06 = B	Mandarin	Psychology	C+ = 2.46
2.87 = B-	Horticulture	Computer Systems	C+ = 2.5
2.84 = B-	Writing	Sociology	C+ = 2.51
2.84 = B-	Physics	Drafting	C+ = 2.56
2.82 = B-	Chemistry	Entrepreneurial Leadership	C+ = 2.6

learning strategists

358 STUDENTS

LEARNING STRATEGIST VISITS

751 VISITS





WHAT **STUDENTS** ARE COMING TO SEE OUR **LEARNING STRATEGISTS**?

STRATEGIST VISITS BY STUDENT MAJOR

STUDENT MAJOR

61 Arts

54 Business

27 Nursing

25 Psychology

24 Journalism

"She listens and tries to understand which areas I have trouble understanding. She's very patient."

23 Biology

20 Criminology

20 Marketing

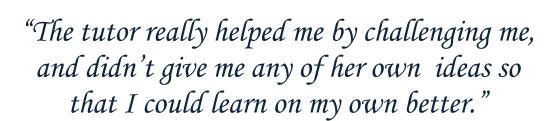
15 Art Theory

11 Chemistry

faculty tutors

451 STUDENTS

1185 VISITS



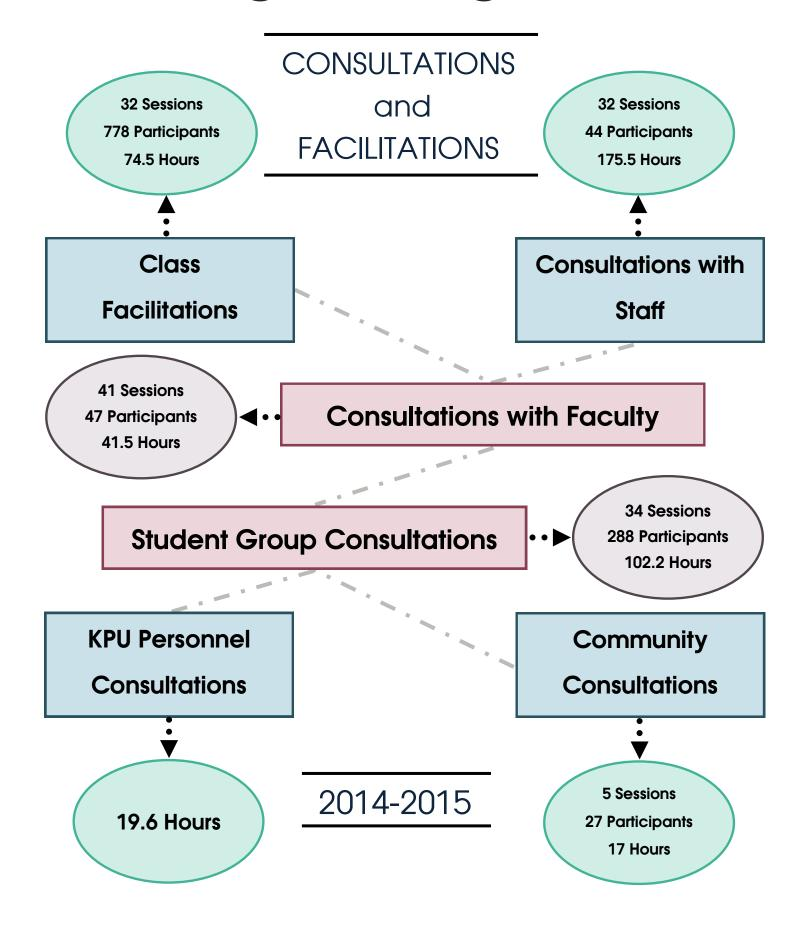
FACULTY OFFICE HOURS

The Learning Centres are extremely fortunate to have several KPU faculty instructors provide tutoring services during their scheduled office hours. This allows a broader range of students to benefit from their expertise and experience.

FACULTY MENTORING

This unique mentoring program allows KPU faculty to share their knowledge and skills with new student tutors. This partnership also lets tutors share student challenges and concerns with faculty, which helps build more responsive learning support services at the Learning Centres.

learning strategists



learning centre programs

IT'S ABOUT U

- 87 participants
- 2-day transition program

"I have been to many seminars and orientations, but this one has struck me as the most useful. I will never forget this experience." "It was a good way to make friends. The presentations were uplifting and I really enjoyed the variety of workshops.

I learned a lot."

- 18 sessions
- 270 participants
- 5 days

SENSATIONAL SATURDAYS

ACE-IT TRANSITION

- 4 sessions
- 149 participants
- 22 hours

learning centre programs

ACADEMIC BOOST CAMP

- 85 participants
- 2 full-day workshops

"Overall it was a good experience, got me more involved in the school and learned new things. Thank you!"

"I enjoyed learning about the great studying tips and techniques the instructors have offered regarding common struggles amongst students. I left with awesome knowledge."

- 97 participants
- 48 hours of face-toface training

TUTOR TRAINING

EAGLES

SOAR

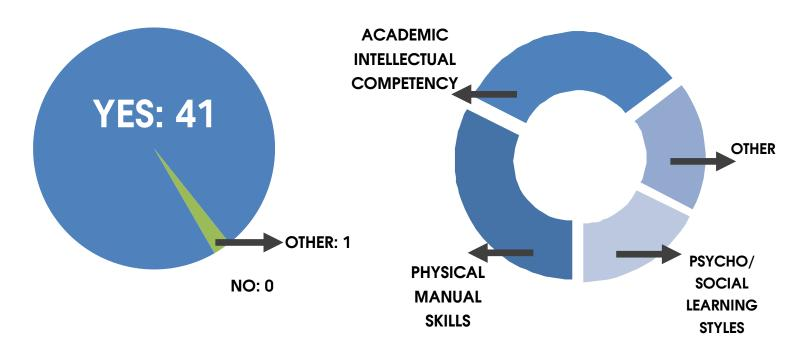
- 32 sessions
- 34 participants
- 34 hours

"it's about u" feedback

WE ASKED PARTICIPANTS...

Did "It's About U" help you prepare for university?

What were your **favourite** "It's About U" activities?



OTHER COMMENTS...

"I knew that I would be exposed to the university atmosphere, but I wasn't expecting the depth and positive learning"

"Great program, I would recommend to others!"

"I had no idea what to expect but I was blown away by it all. I am glad that I came to this program."

"Actually meeting other people in my situation helped me to gain more confidence and I managed to learn something from each lecture."

IT'S ABOUT U

a transition program promoting student success